

1 (877) 789-8816 | NMLS #295075

How to Upload Conditions via TPO Portal

Thank you for choosing AAA LENDINGS. It is our goal to provide you with the best possible service. Please use this guide to help with the loan process about how to upload conditions via TPO Portal. If you have any questions, please contact your Processor.

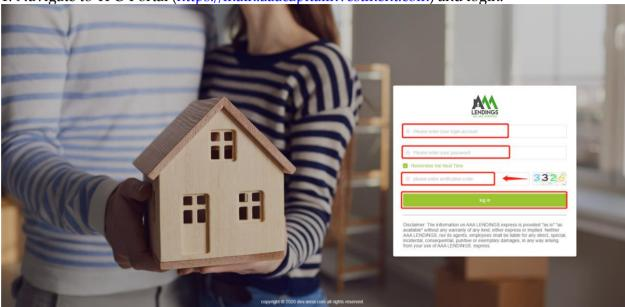
If you do not know how to upload the condition documents or fail to upload, you can also email condition documents to your Processor for help.



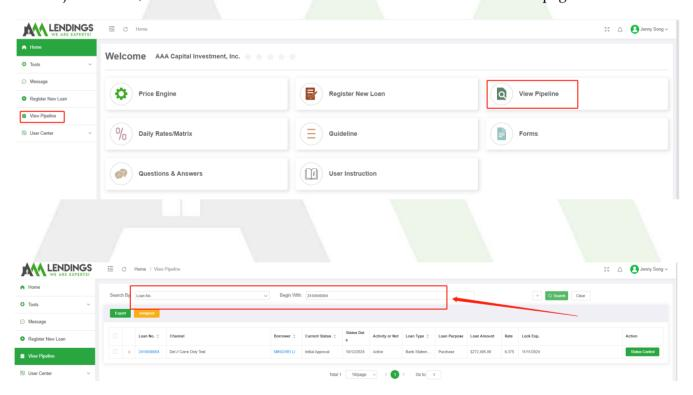


Step 1: Find the subject file

1. Navigate to TPO Portal (https://main.aaacapitalinvestment.com) and login.



2. Click "View Pipeline" and search the subject file by some criteria, such as Loan No. Borrower, or Subject address, then click this file to enter the detailed loan case information page.

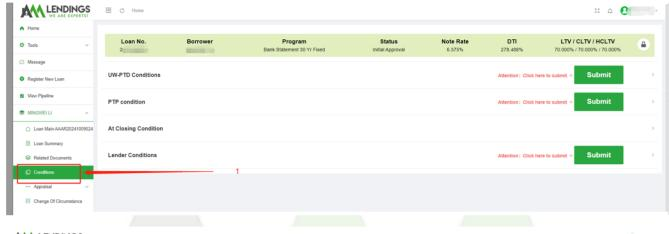


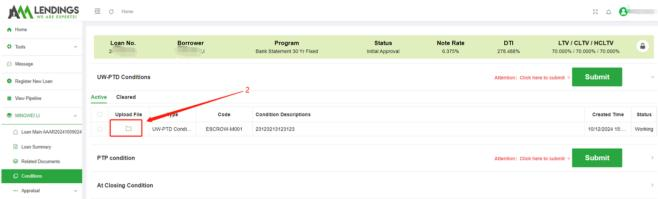


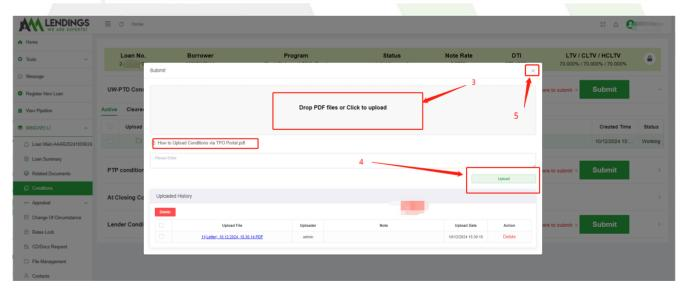
Step 2: Upload Condition Documents

- 1. Open the Folder Icon " "to upload the condition documents; follow step 2-4 described below.
- 2. Submit the docs of the conditions, follow step 6-7 described below.

Important Note!!!: Please make sure the "Submit" button in step 7 finally is clicked, otherwise, the Underwriter won't receive notice for reviewing.









41 E Live Oak Ave, Arcadia, CA 91006

1 (877) 789-8816 | NMLS #295075

