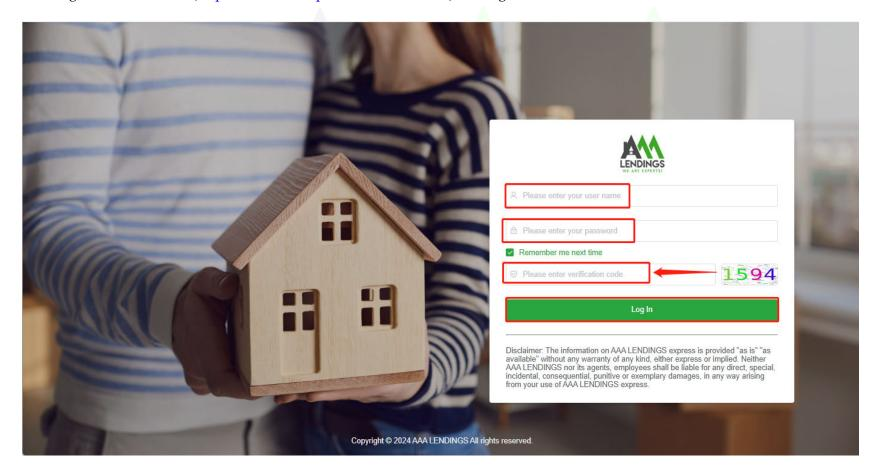


## How to use the appraisal tracking in TPO Portal

1. Navigate to TPO Portal (<a href="https://main.aaacapitalinvestment.com">https://main.aaacapitalinvestment.com</a>) and login.

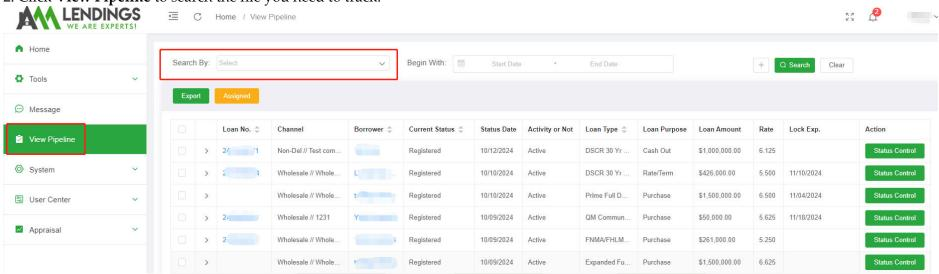




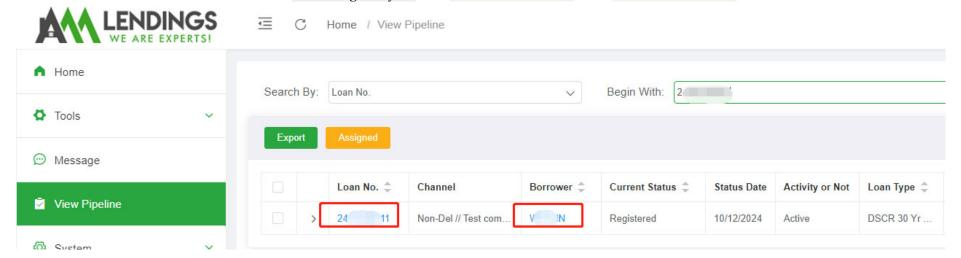


41 E Live Oak Ave, Arcadia, CA 91006 1 (877) 789-8816 | NMLS #295075

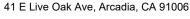
2. Click **View Pipeline** to search the file you need to track.



3. Click on the loan number or borrower name will grant you access to the file

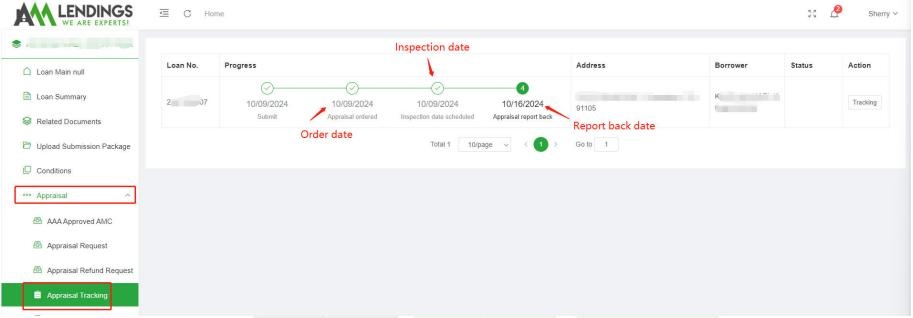






1 (877) 789-8816 | NMLS #295075

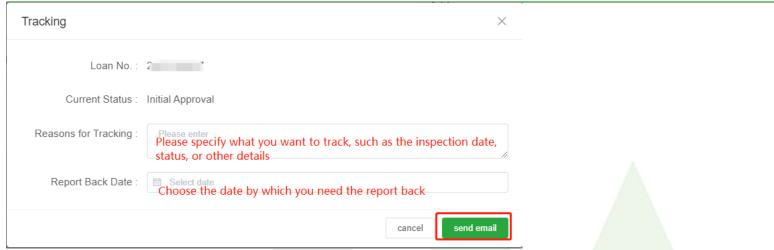




5. Click the Tracking, complete the information and click send email. Our appraisal department will reply to you when they receive the tracking request

1 (877) 789-8816 | NMLS #295075





6. To download the appraisal report, navigate to **File Management** in the left-hand panel. On the right-hand side, locate **Appraisal Packages** and click on it to view all uploaded appraisal reports and files submitted during the appraisal request



41 E Live Oak Ave, Arcadia, CA 91006

1 (877) 789-8816 | NMLS #295075

